

### **Features**

- Highly Customizable Modular Design
- Two Configurable Input and Output Ports
- Configurable turret and Grating Options
- USB2.0 Communication
- A Full Line of Input and Output Accessories
- Fully Integrated Software and Development Libraries Available

# High Resolution SeriesMonochromators

# High Resolution Series Monochromators

# **ORDERING INFO**

$$9### - (EF) - #G - (**)$$

| 1          |              |  |
|------------|--------------|--|
| Model Name |              |  |
| 9040       | 0.5 meter    |  |
| 30 10      | focal length |  |
| 9490       | 1.0 meter    |  |
|            | focal length |  |
| 9150       | 1.5 meter    |  |
| 3.30       | focal length |  |

| 3                                            |                  |  |
|----------------------------------------------|------------------|--|
| Turret Configuration                         |                  |  |
| Single Grating,                              |                  |  |
|                                              | Manual Selection |  |
| Triple Grating,<br>3G<br>Computer Controlled |                  |  |
|                                              |                  |  |

| 2                        |                 |  |
|--------------------------|-----------------|--|
| Mirror Size –Affects F/# |                 |  |
| 75x75mm                  |                 |  |
| -                        | Concave Mirrors |  |
| _                        | 90x90mm         |  |
| F                        | Concave Mirrors |  |
|                          | 110x110mm       |  |
| EF                       | Concave Mirrors |  |

| 4             |                            |  |
|---------------|----------------------------|--|
| Other Options |                            |  |
| -DP           | With Dual Pass<br>Option   |  |
| -CM           | Wide Camera Mirror         |  |
| -UV/S/G       | Mirror Coating<br>Options  |  |
| -DS           | Double Subtractive System* |  |
| -DA           | Double Additive<br>System* |  |



# High Resolution Series Monochromators SPECIFICATIONS

| Model #                            | 9040                | 9490                        | 9150                  |
|------------------------------------|---------------------|-----------------------------|-----------------------|
| Communication                      | 500                 | 914                         | 1500                  |
| Output Focal Length (mm)           | 550                 | 1000                        | 1500                  |
| Wavelength Selection               | Motorized           | Motorized                   | Motorized             |
| Communication                      | USB 2.0             | USB 2.0                     | USB 2.0               |
| Readout Mechanics                  | Sine Drive          | Sine Drive                  | Sine Drive            |
| Spectral Range*                    | Va                  | ries with Grating Selection |                       |
| Aperture                           | F/4.0 , F/5.2 F/6.9 | F/7.4, F/9.7, F/13.0        | F/12                  |
| Maximum Grating Size<br>(mm x mm)  | 110mm x 110mm       | 110mm x 110mm               | 110mm x 110mm         |
| Number of Gratings                 | Up to 3             | Up to 3                     | Up to 3               |
| Optical Resolution*,**             | 0.03                | 0.017 (0.009 for DP)        | 0.013 (0.0063 for DP) |
| Stray Light                        | 4 E-4               | 4 E-4                       | 4 E-4                 |
| Double Pass Option                 | NO                  | YES                         | YES                   |
| Dispersion* (nm/mm)                | 1.53 (0.75 DA)      | 0.83 (0.42 DP)              | 0.5 (0.25 DP)         |
| Wavelength Accuracy*<br>(+ nm)     | 0.05                | 0.03                        | 0.02                  |
| Wavelength Reproducibility* (+ nm) | 0.025               | 0.01                        | 0.002                 |
| Flat Field Size (mm)               | 30 x 12             | 27 x 12                     | 27 x 12               |
| Flat Field Angle (deg)             | -0.735              | 0.3                         | 0.3                   |
| Optical Axis Height (mm/in)        | 139                 | 200.5                       | 200.5                 |
| Dimensions (mm)                    | 711 x 381 x 254     | 1120 x 560 x 360            | 1600 x 572 x 381      |
| Dimensions (in)                    | 28 x 15 x 10        | 44 x 22 x 14                | 63 x 22.5 x 15        |
| Weight (kg)                        | 35                  | 115                         | 150                   |
| Power Consumption                  | 24V/60W             | 24V/60W                     | 24V/60W               |

<sup>\*</sup> Specifications given for 1200l/mm gratings with 25um wide input slit

<sup>\*\*\*</sup> Note that the addition of powered accessories will increase the power consumption



Browse High Resolution Series Monochromators on the Sciencetech Website



<sup>\*\*</sup> Resolution for F/6.9 and F/13 on 9040 and 9490 Models

# High Resolution Series Monochromators SPECIFICATIONS

## **Optical Configuration**

The size of mirror and gratings used in the monochromator determine its F/#. With decreasing F/# the monochromator will collect more light. It is possible to use different-sized gratings and mirrors in the same monochromator; however, system throughput will be dictated by the smallest optic in the monochromator.

| F/# Options |       |                                   |                  |
|-------------|-------|-----------------------------------|------------------|
| Model       | F/#   | Nominal Grating<br>Size (mm x mm) | Available Turret |
|             |       | 3.26 ()                           | Configurations   |
| 9040        | F/6.9 | 64 x 64                           | 1G, 3G           |
| 9040F       | F/5.2 | 84 x 84                           | 1G, *            |
| 9040EF      | F/4.0 | 102 x 102                         | 1G *             |
| 9490        | F/13  | 64 x 64                           | 1G, 3G           |
| 9490F       | F/9.7 | 84 x 84                           | 1G, 3G           |
| 9490EF      | F/7.4 | 102 x 102                         | 1G, 3G           |
| 9150        | F/12  | 102 x 102                         | 1G, 3G           |
| 9150X       | Call  | Call                              | Echelle          |

## **Turret Configuration**

A number of turret configurations are available. Some turret configurations are not available in some monochromators due to mechanical limitations.

### **1G Turrets**

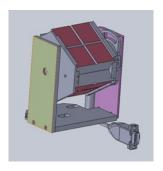
Single grating turrets allow for manual grating selection. Each grating is mounted on a kinematic grating holder.

| 1G, Single | Grating Turret<br>Grating Selection | s: Manual<br>on       | 2 9 |
|------------|-------------------------------------|-----------------------|-----|
| Part #     | Grating Size (mm x mm)              | Number of<br>Gratings |     |
| 120-8039   | 64 x 64                             | 1                     |     |
| 120-8040   | 84 x 84                             | 1                     | 5.6 |
| 120-8041   | 102 x 102                           | 1                     |     |

## **3G Turrets**

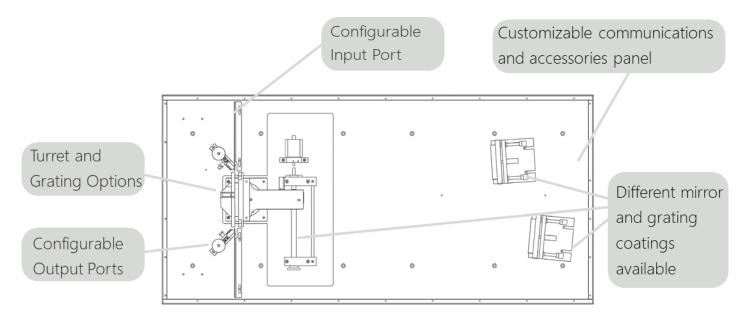
3G turrets allow for motorized grating selection. Up to 3 gratings are mounted on a cassette. The cassette rotates perpendicularly to the axis of rotation of the sine drive. The cassette can be replaced with other cassettes allowing for unlimited grating options.

| 3G, Motorized Turrets allow for computer controlled grating selection: |              |                    |
|------------------------------------------------------------------------|--------------|--------------------|
| Part #                                                                 | Grating Size | Number<br>of Grat- |
| rare "                                                                 | (mm x mm)    | ings               |
| 120-8056                                                               | 64 x 64      | 3                  |
| 120-8057                                                               | 84 x 84      | 3                  |
| 120-8058                                                               | 102 x 102    | 3                  |





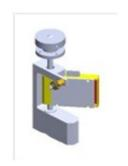
# High Resolution Series Monochromators CONFIGURATION



| Step 2: Input Port |               |                        |  |
|--------------------|---------------|------------------------|--|
|                    | Configuration |                        |  |
| Part #             | Model         | Description            |  |
| 120-8044           | 9000-HI-IN    | Fixed Side Input Port  |  |
| 120-8032           | DPIN-HI-MAN   | Manual Dual Input Port |  |
| 120-8072           | DPIN-HI-MOT   | Motorized Dual         |  |
|                    |               | Input Port             |  |

|          | Step 3: Output Port |                         |  |  |
|----------|---------------------|-------------------------|--|--|
| Part #   | Model               | Description             |  |  |
| 120-8045 | 9000-HI-OUT         | Fixed Side Output Port  |  |  |
| 120-8033 | DPOUT-HI-MAN        | Manual Dual Output Port |  |  |
| 120-8076 | DPOUT-HI-MOT        | Motorized Dual          |  |  |
| 12.5     |                     | Output Port             |  |  |

<sup>\* 3</sup>G available only for 64x64mm grating size





# High Resolution Series Monochromators CONFIGURATION

## **Step 4: Grating Selection**

There are three basic parameters to consider when choosing a grating for your standard series monochromator

### A) Required Wavelength Range

The wavelength range available to you is determined by the grating groove density chosen and the angular mechanical limitation of the monochromator.

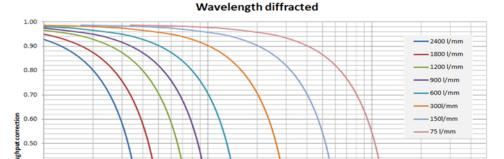
### B) Grating Efficiency

0.30 0.20 0.10 0.00

Ruled gratings may be blazed to increase their efficiency over a specific wavelength band. Holographic gratings can be modulated such that they are more efficient at some wavelengths then at others. Grating efficiency curves are the best tool for determining the most efficient grating available for your application. It is important to note that grating efficiency curves do not represent the exact efficiency that should be expected when the grating is used in a monochromator as grating efficiency curves are taken at Littrow angle.


### C) Required Resolution and Bandwidth

Resolution is a measure of an instrument's ability to separate adjacent spectral lines. Resolution is generally given in nm. The bandwidth (or bandpass) is the wavelength range that falls on the output port at any one time and is also given in nm. This is an important parameter when integrating a camera such as a linear array or CCD on the output port of the monochromator.



Wavelength (nm)

9490 Monochromator (1meter - single pass) Throughput Correction by



Browse Gratings on the Sciencetech Website

Application Note:

For Raman and when a laser is present ensure you choose a holographic grating.



# High Resolution Series Monochromators CONFIGURATION

## **Step 5: Mirror and Grating Coatings**

Standard mirror coatings are aluminum with a MgF<sub>2</sub> protective layer. Standard gratings have an aluminum coating. If your application would benefit from different mirror or grating coatings, please refer to the codes below at the time of order.

| Mirror or Grating Coating | Useful Range                        | Code     |
|---------------------------|-------------------------------------|----------|
| Aluminum (MgF2 coating)   | 350nm +                             | Standard |
| UV enhanced Aluminum      | 200nm +                             | -UV      |
| Silver                    | 400nm +                             | -S       |
| Gold                      | 600nm – Far IR, best option for NIR | -G       |

## **Step 6: Imaging Option**


Standard Czerney-Turner type monochromators suffer from astigmatism in the output beam due to the use of off-axis spherical mirrors. Often the astigmatism is not an issue. For imaging applications a toroidal mirror is used to compensate for the inherent astigmatism in the optical system produce a direct image of the input slit at the output port. This is an important option for studying phenomena such as fast kinetics.

Call or email a technical support representative for more information about this option.

### Need something that you don't see here?

Sciencetech has built our reputation on custom solutions. Whether you need a small modification to an existing system or a completely novel design built from the ground up to meet your technical specifications, Sciencetech's engineering and optical design teams are read to help.

### Browse Gratings on the Sciencetech Website





# High Resolution Series Monochromators CONFIGURATION

## **Dual Pass Option (-DP)**

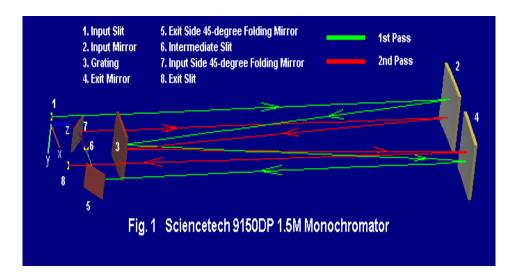
This option adds the double pass option to a 9490 or 9150 monochromator. With the double pass option, the reciprocal linear dispersion of the monochromator can be effectively reduced by a factor of two.


By reducing the dispersion the ultimate resolution achievable by the monochromator can also be reduced by a factor of two

The double pass system functions by introducing pick off mirrors near the entrance and exit ports of the monochromator. The pick off mirrors collect the light that has made a single pass through the monochromator system (collimating mirror, grating and camera mirror) and redirecting the light to make a second pass.

Monochromators with the double pass option included can also be used in single pass. To utilize the single pass option the double pass mirrors are lowered out of the way. Both motorized and manual options are available to move the double pass mirrors into and out of position. In single pass mode the light being redirected into the monochromator is usually sent in along the optical axis. When using the double pass option, the entrance light must be sent in parallel to the optical axis and vertically translated by ~6mm. The vertical translation allows the double pass optics to effectively collect and redirect the single pass light. The double pass beam will exit the monochromator vertically translated from the optical axis by the same amount that the light is sent into the monochromator.

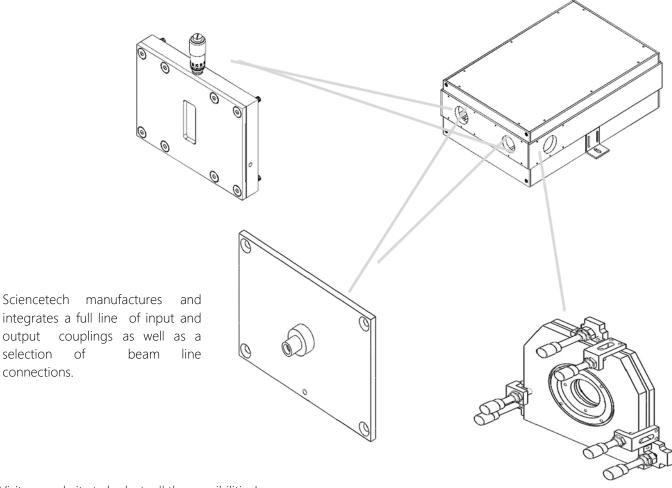
The double pass option is only available when using the monochromator front entrance and exit ports. The double pass option may be used with a camera, however the camera should be mounted such that it is vertically translated from the optical axis such that the double pass light will fall on the center of the camera's active area.







# High Resolution Series Monochromators **ACCESSORIES**



Visit our website to look at all the possibilities!

- Slit Assemblies
- Adapters and Connectors
- Optical Choppers
- Sample Chambers
- Manual and Motorized Filter Wheels

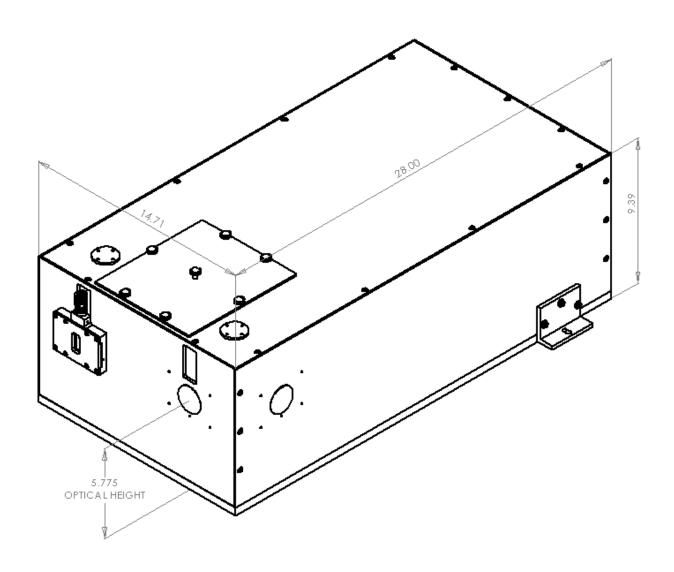
- Single Channel Detectors
- Line and Area Detectors
- Data Acquisition Equipment
- Software



# High Resolution Series Monochromators

## DIMENSIONS

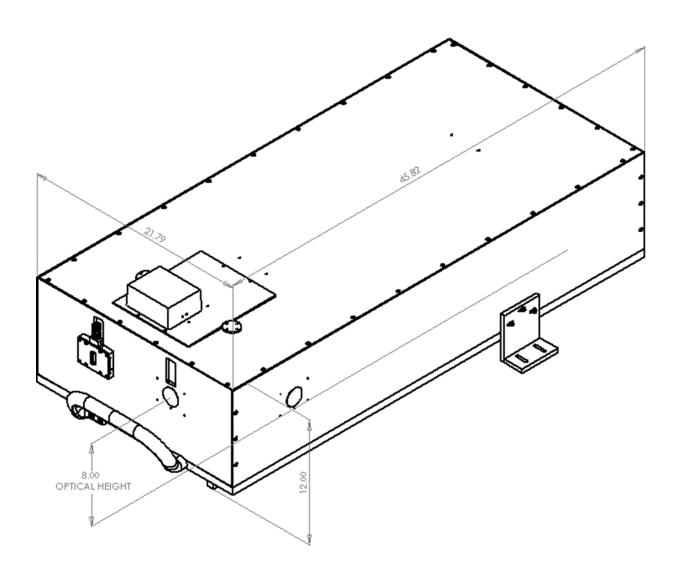
Dimensions for 9040 are in [IN].





# High Resolution Series Monochromators **DIMENSIONS**

Dimensions for 9490 are in [IN].





# High Resolution Series Monochromators

# DIMENSIONS

Dimensions for 9150 are in [IN].

